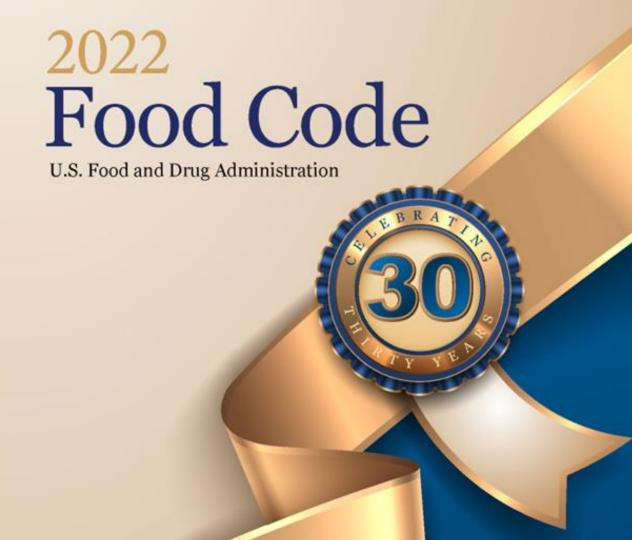
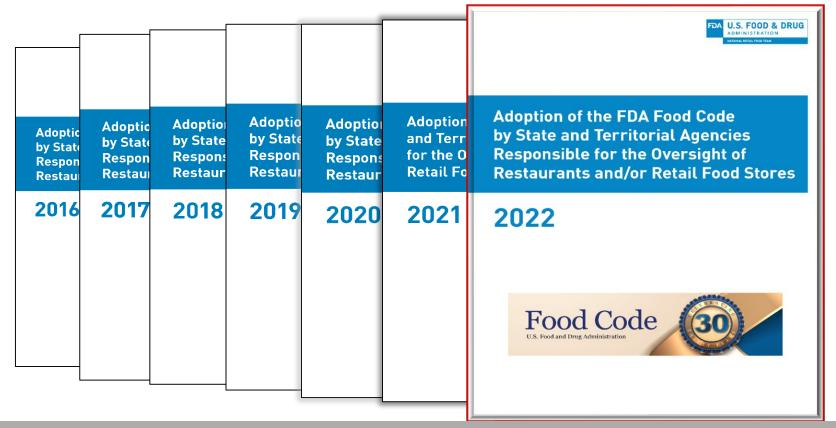
Food Code Harmonization Session

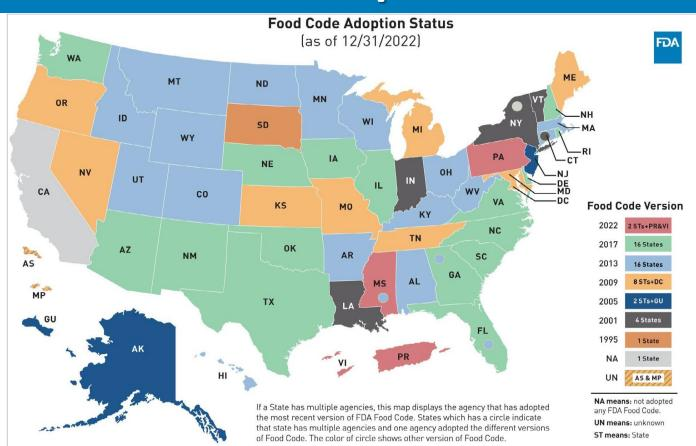
2024 Food Safety Summit May 9, 2024



Food Code Adoption Status Annual Report

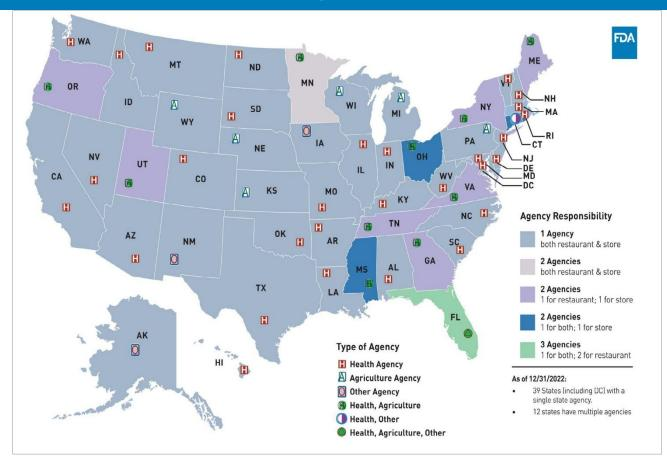


Food Code Adoption Status in 2022



•34 States have adopted one of the three most recent versions (2022, 2017, and 2013 version). representing **62.47** % of the U.S. population. •18 States have adopted one of the two most recent versions (2022, and 2017 version), representing 43.42 % of the U.S. population. •2 States and 2 Territories have adopted the most recent version (2022 version). representing 4.82% of the U.S. population.

State Regulatory Agencies Have Responsibility for Oversight of Restaurants, and/or Retail Food Stores



- 39 States (including DC) with a single State regulatory agency.
- 11 States with two State regulatory agencies.
- One (1)
 State with
 three State
 regulatory
 agencies.

National FDA Food Code Adoption Strategy

All jurisdictions that regulate retail food establishments adopt the most current, science-based regulations and standards such as those found in the FDA *Food Code* including its Annexes and the Supplement.

Benefits to Adopting the FDA Food Code

- Promotes uniform national standards
- Ensures food safety regulations reflect the current science
- Provides effective controls to reduce the risks of foodborne illnesses
- Facilitates standardization of inspections and inspectors
- Learn more about the benefits of Food Code adoption



Industry Benefits



- Reduces industry Food Safety training costs
- Reduces foodborne outbreak costs
- Creates common language between regulators and industry
- Reduces complexity and paperwork burden

Learn more about the <u>benefits</u> of Food Code adoption



Challenges to Adopting the FDA Food Code

 What are your challenges with the Food Code?

The Collaborative















Members of these organizations, including members from the Centers for Disease Control and Prevention, make up the Retail Food Safety Regulatory Association Collaborative.



Who is this Toolkit For?

- Food Safety Professionals
- Managers and Supervisors of Regulatory Food Safety Programs
- Retail Food Industry Members
- Quality Assurance Personnel
- Decision and Policy Makers
- Legislatures
- Association Members



Food Code Adoption Tool Kit

https://www.retailfoodsafetycollaborative.org/tools/national-food-code-adoption-toolkit/

What's in the Toolkit?



FDA's Food Code Adoption Report Cross-Cutting Benefits for Industry and Regulatory

Educational Resources

Scholarly Articles and Research

Letters of Support

Letter of Support Templates

Contact Information

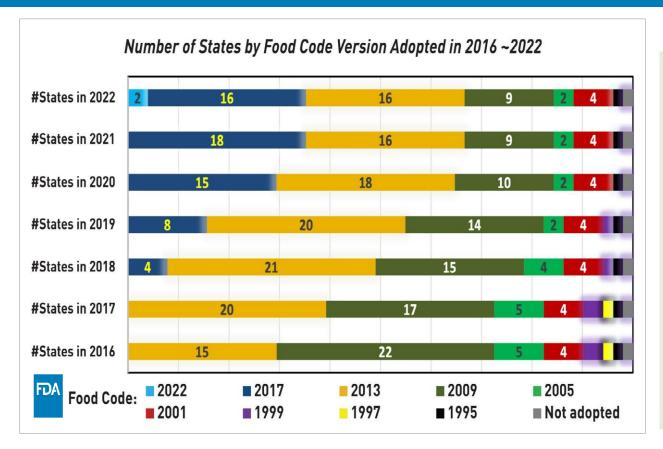
Survey Data

Testimonials

Association Policy Statements

Food Code Adoption Map

Food Code Adoption Status from 2016 to 2022



Key findings:

- •Adoption of the 2017 Food Code increased every year since it was published in February of 2018 and before the 2022 Food Code was published.
- •Adoption of the 2013 Food Code was increased before the 2017 Food Code was published and decreased after the 2017 Food Code was published.
- •Adoption of the 2009 Food Code decreased from 22 States to 9 States between 2016-2022.



Resources:

- Decoding the Food Code: Information to Assist the User
- <u>Food Code Reference System</u> (FCRS) an online database of Food Code interpretations
- Benefits Associated with Complete Adoption and Implementation of the FDA Food Code

www.fda.gov



Resources

- FDA Food Code web landing page: www.fda.gov/FoodCode
- Benefits of Code adoption document direct link here: https://www.fda.gov/food/fda-food-food-code/benefits-associated-complete-adoption-and-implementation-fda-food-code
- FDA Annual Report of Food Code Adoption landing page here:
 https://www.fda.gov/food/fda-food-code/adoption-fda-food-code-state-and-territorial-agencies-responsible-oversight-restaurants-and-retail; and
- FDA 2022 Annual Food Code Adoption Status Report direct link to here: <u>https://www.fda.gov/media/107543/download?attachment</u>





